

### 22 Sign Frames to Choose From!

Slides in easily...



...and stays securely in place.





This icon will appear with the Plasticade signs that have the Quick-Change™ feature.
US Patent # 7,337,569

No clips, bolts, latches or added parts. Can use all rigid sign blanks up to 3/16" thick, including Coroplast™ and aluminum.

**Quick-Change** Feature is Standard On:

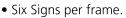
The Billboard™
The Metropolitan™
Signicade® Deluxe
Simpo Sign® II
Simpo Square® 20 & 24
Econo Classic
Sidewalk Sign
Wind Signs
Quik Sign®
Realicade®



# The Metropolitan

# Signicade Deluxe Signicade Deluxe





- two 24" x 36" signs
- two side signs
- two sided top rider



- Wheels for easy movement.
- Ouick-Change<sup>™</sup> feature. slide in a sign in seconds.
  - use rigid material 3/16" thick or less
- Arched top design.invisible hinges
- Stay Tabs<sup>™</sup> assure sign stays securely in place.
- Customizable nameplate.
- Internally weight with sand ballasting columns. add sand to each leg.
- Sign The Metropolitan™ Dimensions 45.54"H x 26.72"W Blank Size 24" x 36" Colors White, Black Weight 24 lbs.

Wheels



- Display two signs per unit.
- Quick-Change<sup>™</sup> feature, slide in a sign in seconds.
  - use rigid material 3/16" thick or less
- Stay Tabs™ assure sign stays securely in place.
- No maintenance all plastic, use indoors and out.
- No tape Velcro®, or screws needed eliminates fastener damage to signs.
- Internally weight with sand ballasting columns, add sand to each leg.
- Hinges lock in open position.
- prevents over-extended sian faces

| Sign       | Signicade® Deluxe |
|------------|-------------------|
| Dimensions | 46.125"H x 27"W   |
| Blank Size | 24" x 36"         |
| Colors     | White, Black      |
| Weight     | 20 lbs.           |



- All plastic countertop sign frame.
- Holds two 8.5"W x 11"H signs.
- Easy to slide in a sign.

Blank Size

Colors

Weight

**HOLDS** 8.5" x 11 **SIGNS** 

Cashier Wanted

Must Work

- no adhesive needed
- Comes with two clear acrylic cover sheets.
  - keeps paper signs clean
  - use as a marker board with wet erase markers

.9 lbs.



# Signicade<sup>®</sup>

## Econo Classic

## The Billboard



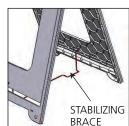


- Recessed sign area helps to protect sign faces and can receive vinyl sheeting (with surface preparations), metal, or plastic sign blanks.
- Hole with plug on each side of frame for sand ballasting. 5 lbs. per side recommended.
- Molded-in handle for easy portability.
- Stacking lugs facilitate handling by keeping stacked units from sliding.



Sian Signicade® 45"H x 25"W Dimensions Blank Size 24" x 36" Colors White, Black, Yellow, Orange, Red, Green, Blue Weight 18 lbs.

- All plastic sign stand, display two signs per unit. All plastic sign stand, display two signs per unit.
  - Quick-Change<sup>™</sup> feature, slide in a sign in seconds.
    - use rigid sign material 3/16" thick or less
  - Easy to carry indoors and out due to molded handle and weight of 11.5 lbs.
  - Stabilizing brace prevents the accidental or intentional spreading or closing of the sign faces. The brace rests on the ground when in use and can hold a sandbag or other weight to secure the sign stand.



| Sign       | Econo Classic    |
|------------|------------------|
| Dimensions | 42.75"H x 26.5"W |
| Blank Size | 24" x 36"        |
| Colors     | White            |
| Weight     | 11.5 lbs.        |

- Twice as big as a Signicade®
- perfect for eye-catching outdoor advertising
- Six signs per frame.
- two 36" x 48" signs
- two side signs
- two sided top rider



- Wheels for easy movement indoors and out. - no installation necessary
- Quick-Change<sup>™</sup> feature, slide in a sign in seconds.
  - use rigid sign material 3/16" thick or less
- Durable and sturdy
- Stay Tabs<sup>™</sup> assure sign stays securely in place.

| Sign       | The Billboard <sup>™</sup> |
|------------|----------------------------|
| Dimensions | 57.9"H x 38.8"W            |
| Blank Size | 36" x 48"                  |
| Colors     | White, Black               |
| Weight     | 45 lbs.                    |

# Wind Signs with Snap Frame

# Wind Signs with Quick-Change™ Frame



- Display two signs per unit.
- Springs connect the frame to the base allowing sign to resist strong winds and return to an upright position.
- Sand fillable plastic base with factory installed wheels.
- Perfect for paper or thin gauge signs.
- Satin aluminum frame, clear PVC protective sign cover.
- Available in two sizes. Tool free assembly.



Snap open, place graphic, snap close!



Clear cover is provided to keep poster clean. When used outdoors, weatherproof sign material should be used.


- Display two signs per unit.
- All sizes have the Quick-Change<sup>™</sup> feature.
- Springs connect the frame to the base allowing sign to resist strong winds and return to an upright position.
- Sand fillable plastic base with factory installed wheels.
- Accepts rigid sign material less than 3/16" thick.
- Available in three sizes. Tool free assembly.

|                         |                            |   | •                             |   |                                   |
|-------------------------|----------------------------|---|-------------------------------|---|-----------------------------------|
| Sign                    | Wind Sign w/ Quick-Change™ | Wind Sign II w/ Snap Frame                          | Wind Sign II w/ Quick-Change™ | Wind Sign Deluxe w/ Snap Frame                      | Wind Sign Deluxe w/ Quick-Change™ |
| Dimensions (Frame Only) | 32.75"H x 24"W             | 38"H x 26"W   | 42.9"H x 26"W                 | 46"H x 30"W   | 51"H x 30"W                       |
| Dimensions (Base Only)  | 4.5"H x 26"W x 18"D        | 7.1"H x 28.7"W x 18.1"D                             | 7.1"H x 28.7"W x 18.1"D       | 7.1"H x 28.7"W x 18.1"D                             | 7.1"H x 28.7"W x 18.1"D           |
| Dimensions Assembled    | 40"H x 26"W                | 43.2"H x 28.7"W                                     | 53"H x 28.7"W                 | 57"H x 30"W   | 61"H x 30"W                       |
| Blank Size              | 22" x 28"                  | 24" x 36"   | 24" x 36"                     | 28" x 44"   | 28" x 44"                         |
| Colors                  | Grey                       | Satin Silver or Gloss Black Frame<br>with Grey Base | Grey                          | Satin Silver or Gloss Black Frame<br>with Grey Base | Grey                              |
| Total Weight Assembled  | 16 lbs.                    | 29 lbs.   | 25 lbs.                       | 33 lbs.   | 30 lbs.                           |
| Weight (Base Only)      | 4.3 lbs.                   | 9 lbs.  | 9 lbs.                        | 9 lbs.  | 9 lbs.                            |
| Sign Substrate Weight   | Max. of 2.5 lbs./side      | Max. of 5 lbs./side                                 | Max. of 5 lbs./side           | Max. of 5 lbs./side                                 | Max. of 5 lbs./side               |

# Simpo Sign II Simpo Square 20 & 24 Sidewalk Sign 🗆



- Quick-Change<sup>™</sup> feature, slide in a sign in seconds.
   use rigid sign material 3/16" thick or less
- Stay Tabs<sup>™</sup> assure sign stays securely in place.
- Grabber hinges hold a sign rider.keep frame from opening too far
- Textured feet help to secure frame on smooth surfaces and dig into soft ground or gravel.
- Internally ballast with up to 6 lbs. of dry sand.
- All plastic no rust, splinter, discoloration or maintenance.
- Stabilizing Brace prevents the accidental or intentional spreading or closing of the sign face.



| Sign       | Simpo® Sign II     |
|------------|--------------------|
| Dimensions | 37.25"H x 24.375"W |
| Blank Size | 22" x 28"          |
| Colors     | White, Black       |
| Weight     | 10 lbs.            |



- Quick-Change<sup>™</sup> feature, slide in a sign in seconds.
   use rigid sign material 3/16" thick or less
- Blanks quickly slide in and out an stay securely in place no clips, bolts or added parts.
- Grabber hinges hold a sign rider.
   keep frame from opening too far
- Stay Tabs<sup>™</sup> assure sign stays securely in place.
- Textured feet help to secure frame on smooth surfaces and dig into soft ground or gravel.
- Internally ballast with up to 6 lbs. of dry sand.



| Sign       | Simpo® Square 20 | Simpo® Square 24 |
|------------|------------------|------------------|
| Dimensions | 26.4"H x 22"W    | 32.3"H x 26"W    |
| Blank Size | 20" x 20"        | 24" x 24"        |
| Colors     | White, Black     | White, Black     |
| Weight     | 5.5 lbs.         | 7 lbs.           |



- All plastic, display two signs per unit.
- Quick-Change<sup>™</sup> feature, slide in a sign in seconds.
  - use rigid sign material 3/16" thick or less
- Narrow footprint.
   great for areas where an a-frame is too large
- Molded-in tie down hole allows wiring or chaining of the base to a specific location,
   deterring theft.
- Feet can be
  filled with up
  to 5 lbs. of
  dry sand each.

Outrigger feet slide into place and "click-lock" into position with no tools required.



| Sign       | Sidewalk Sign     |
|------------|-------------------|
| Dimensions | 40.70"H x 30.66"W |
| Blank Size | 24" x 36"         |
| Colors     | White, Black      |
| Weight     | 10.3 lbs.         |





- Quick-Change<sup>™</sup> feature, slide in a sign in seconds. - use rigid sign material 3/16" thick or less
- Blanks guickly slide in and out an stay securely in place - no clips, bolts or added parts.
- Molded-in stacking lugs nest into each other when units are stacked which prevents sliding.
- All plastic no rust, splinters, discoloration or maintenance.

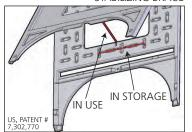


STACKING LUG

| Sign       | Quik Sign®    |
|------------|---------------|
| Dimensions | 30.5"H x 26"W |
| Blank Size | 18" x 24"     |
| Colors     | White, Black  |
| Weight     | 6.8 lbs.      |



STABILIZING BRACE



- Strong, durable and light-weight.
- Made of high-grade engineered polyethylene.
- Easy to install using foot-push mounts or hammer knobs (for hard soil).
- No fading, rust, splinters or painting.

#### REALICADES



T-CADE



# Squarecade<sup>™</sup>45&36

# HOLDS 24" x 24" SIGNS

- All plastic signs, great for advertising wherever a smaller sign is needed.
- Recessed sign area helps to protect sign faces and can receive vinyl sheeting (with surface preparation), metal, or plastic sign blanks.
- Patented locking hinge keeps the sign stand open.
- Hole with plug for sand ballasting, up to 10 lbs.,
   additional sandbags can be added to the Squarecade™45 cross bar.



| Sign       | Squarecade™45         | Squarecade™36         |
|------------|-----------------------|-----------------------|
| Dimension  | s 45"H x 25"W         | 36"H x 25"W           |
| Blank Size | 24" x 24"             | 24" x 24"             |
| Colors     | White, Yellow, Orange | White, Yellow, Orange |
| Weight     | 18 lbs.               | 17 lbs.               |

# Narrowcade® & Minicade®



- Small and light, these sign stands are great for school crossings, directional signs, or any narrow advertising space.
- Molded in hollow plastic for internal ballasting of sand.
- Can receive vinyl sheeting (with surface preparation), metal, or plastic sign blanks.

#### PERFECT FOR SMALL SPACES



| Sign       | Narrowcade®           | Minicade®             |
|------------|-----------------------|-----------------------|
| Dimension  | s 45"H x 13"W         | 36"H x 13"W           |
| Blank Size | 12" x 24"             | 12" x 24"             |
| Colors     | White, Yellow, Orange | White, Yellow, Orange |
| Weight     | 11 lbs.               | 10 lbs.               |

# Message Boards

# Marker Boards



Coroplast™ Message Board comes with tracks permanently attached and an indexed storage box for letter storage. 2 boards per kit.
 Lett 300 plus head storage box for letter storage.

 Letter set contains over 300 letters and numbers plus "SALE" and "SPECIAL" headers and more.



Marker Boards

Size 22"W x 28"H
Color White, Black
Uses Simpo Sign II, Wind Sign (small)

Size 24"W x 36"H Color White, Black

Uses Signicade, Signicade Deluxe, Econo Classic, Wind Sign II — with Quick-Change™ Frame,

Sidewalk Sign





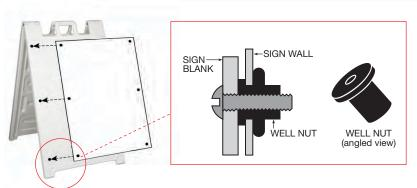
 Marker Board kits include 2 sheets of Coroplast<sup>™</sup> and 1 set of 5 neon wet erase markers.

 Markers will not rub off or wash off in the rain (remove with any glass cleaner with ammonia.)

# Accessories

#### **WELL NUTS**

The use of well nuts on the sign stands makes changing signs easier by providing permanent mounting holes. Use on: Signicade, Squarecades, Narrowcade, and Minicade. (Available in packs of 20 or 100)



#### **FUNNEL**

A funnel can be purchased for ease of pouring dry sand in the Signicade, Signicade Deluxe, The Metropolitan, The Billboard, Simpo Sign II, Simpo Square 20 & 24, Sidewalk Sign, Wind Signs, Squarecades, Narrowcade, and Minicade.



Phone (800) 772-0355 www.plasticade.com

7700 Austin Ave. • Skokie, IL 60077 • Fax (847) 966-8074



Distributed By: